# **Product datasheet**





# voltage transformer - 230..400 V -1 x 230 V - 400 VA

ABL6TS40U

- ! To be discontinued on: 01-Jun-2024
- ! To be end-of-service on: 01-Jun-2025

#### Main

Range Of Product Modicon Transformer Optimized			
Product Or Component Type	Safety and isolation transformer		
Rated Power In Va	400 VA		
Input Voltage	230 V AC single phase, terminal(s): N-L1 400 V AC phase to phase, terminal(s): L1-L2		
Output Voltage	230 V AC		
Secondary Winding	Single		
Protective Cover	Without		
Ambient Air Temperature For	-2050 °C		

Complementary	
Input Voltage Limits	360440 V 207253 V
Network Frequency Limits	4763 Hz
Input Voltage Tolerance	+/- 15 V
Efficiency	92 %
Power Dissipation In W	34.8 W
Output Sustained Overvoltage	4 % (no load, hot state)
Maximum Voltage Drop At Rated Load	0.7 %
No Load Losses	12.4 W
Short-Circuit Voltage	0,0477
Output Protection Type	Against overload, protection technology: with additional protection fuses or circuit- breakers in Selection of Protection Against overvoltage, protection technology: with additional protection fuses or circuit- breakers in Selection of Protection Against short-circuits, protection technology: with additional protection fuses or circuit-breakers in Selection of Protection
Connections - Terminals	For input connection: screw type terminals, connection capacity: 5 x 4 mm² AWG 11 For input ground connection: screw type terminals, connection capacity: 1 x 4 mm² AWG 11 For output connection: screw type terminals, connection capacity: 2 x 4 mm² AWG 11
	CE
Fixing Mode	By 4 screws diameter: 5.8 mm on vertical panel, operating position: horizontal By 4 screws diameter: 5.8 mm on vertical panel, operating position: vertical By 4 screws diameter: 5.8 mm on horizontal panel with derating to 90 %
Operating Altitude	3000 m

Life Is On Schneider 19-Apr-2024

Electrical Insulation Class	Class B
Width	135.0 mm
Height	108.0 mm
Depth	134.0 mm
Net Weight	6.43 kg

# **Environment**

Product Certifications	EAC UR DNV-GL	
Standards	UL 506	
Ip Degree Of Protection	IP20	
<b>Environmental Characteristic</b>	EMC conforming to EN 62041 Safety conforming to EN 61558-1 Safety conforming to EN 61558-2-4	
Protective Treatment	TC	
Ambient Air Temperature For Storage	-4080 °C	
Overvoltage Category	Class I conforming to VDE 0106-1	
Dielectric Strength	2000 V between winding and ground 4000 V between primary and secondary	

# **Packing Units**

Unit Type Of Package 1	PCE
Number Of Units In Package 1	1
Package 1 Height	19.000 cm
Package 1 Width	22.500 cm
Package 1 Length	26.000 cm
Package 1 Weight	7.044 kg
Unit Type Of Package 2	P06
Number Of Units In Package 2	15
Package 2 Height	75.000 cm
Package 2 Width	60.000 cm
Package 2 Length	80.000 cm
Package 2 Weight	118.210 kg

# **Contractual warranty**

Warranty 18 months



**Green Premium**<sup>TM</sup> **label** is Schneider Electric's commitment to delivering products with best-inclass environmental performance. Green Premium promises compliance with the latest regulations, transparency on environmental impacts, as well as circular and low-CO<sub>2</sub> products.

**Guide to assessing product sustainability** is a white paper that clarifies global eco-label standards and how to interpret environmental declarations.

Learn more about Green Premium >

Guide to assess a product's sustainability >





Transparency RoHS/REACh

### Well-being performance

	Mercury Free	
	Rohs Exemption Information	Yes
<b>⊘</b>	Pvc Free	

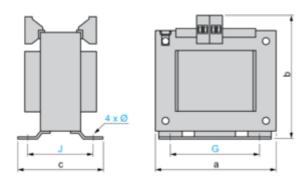
#### **Certifications & Standards**

Reach Regulation	REACh Declaration		
Eu Rohs Directive	Pro-active compliance (Product out of EU RoHS legal scope)		
China Rohs Regulation	China RoHS declaration		
Environmental Disclosure	Product Environmental Profile		
Circularity Profile	No need of specific recycling operations  Circularity Profile		

## ABL6TS40U

### **Dimensions Drawings**

### **Dimensions**



#### Dimensions in mm

а	b	С	G	J	Ø
135	134	108	104	87	5.8

#### Dimensions in in.

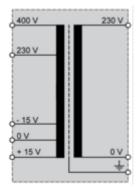
Difficiono in in.					
а	b	С	G	J	Ø
5.31	5.28	4.25	4.09	3.42	0.23

# **Product datasheet**

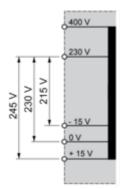
## ABL6TS40U

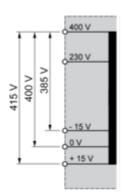
Connections and Schema

### Internal Scheme



### Primary Voltage Wiring





## Secondary Voltage Wiring

