



rectified and filtered power supply - 1 or 2-phase - 400 V AC - 24 V - 1 A

ABL8FEQ24010

- ! To be discontinued on: Dec 20, 2024
- ! To be end-of-service on: Dec 20, 2025

(!) To be discontinued

Main

Range Of Product	Modicon Rectified			
Product Or Component Type	Power supply			
Power Supply Type	Rectified and filtered			
Rated Power In W	24 W			
Nominal Input Voltage	230 V AC single phase, terminal(s): N-L1 400 V AC phase to phase, terminal(s): L1-L2			
Output Voltage	24 V DC			
Power Supply Output Current	1 A			
Anti-Harmonic Filter	Low frequency harmonic currents			
Product Certifications	KC EAC UL 508 cULus			

Complementary

Network Frequency Limits	4763 Hz
Input Voltage Limits	207253 V
input voitage Limits	360440 V
	000110 V
Power Factor	0.764 at 230 V
	0.905 at 400 V
Efficiency	75 %
Power Dissipation In W	6 W
Output Coupling	Parallel
	Series
Output Protection Type	Against overload and short-circuits, protection technology: internal fuse, 1 A, 5 x 20
	mm, T curve
	Against overvoltage, protection technology: 2 J peak limiter
Hold-Up Time	15 ms
Status Led	1 LED (green) output voltage
	1 LED (orange) input voltage
Residual Ripple	<= 1200 MV
Connections - Terminals	For input connection: screw type terminals, connection capacity: 5 x 2.55 x 4 mm ²
	AWG 14AWG 11
	For input ground connection: screw type terminals, connection capacity: 1 x 2.51 x 4 mm² AWG 14AWG 11
	For output connection: screw type terminals, connection capacity: 4 x 2.54 x 4 mm 2 AWG 14AWG 11
Depth	123.0 mm

Height	108 mm	
Width	87 mm	
Net Weight	1.28 kg	
Compatibility Code	ABL8F	

Environment

Ip Degree Of Protection	IP20 conforming to EN/IEC 60529				
Ambient Air Temperature For Operation	-2060 °C				
Ambient Air Temperature For Storage	-4080 °C				
Relative Humidity	095 % without condensation or dripping water				
Operating Altitude	3000 m				
Vibration Resistance	0.05 mm (f= 4757 Hz) conforming to IEC 60068-1 0.7 gn (f= 13.947 Hz) conforming to IEC 60068-1 1 gn (f= 57150 Hz) conforming to IEC 60068-1 1 mm (f= 313.9 Hz) conforming to IEC 60068-1				
Safety Class	Class I conforming to VDE 0106-1				
Dielectric Strength	2000 V between input and ground 4600 V between input and output 500 V between output and ground				
Other Environmental Characteristic	EMC conforming to IEC 62041 Safety conforming to EN/IEC 61558-2-6 Safety conforming to UL 508 Safety conforming to UL 60950-1 EMC conforming to EN/IEC 61000-3-2				

Packing Units

Unit Type Of Package 1	PCE
Number Of Units In Package 1	1
Package 1 Height	25.800 cm
Package 1 Width	18.800 cm
Package 1 Length	11.500 cm
Package 1 Weight	1.595 kg
Unit Type Of Package 2	P06
Number Of Units In Package 2	30
Package 2 Height	75.000 cm
Package 2 Width	60.000 cm
Package 2 Length	80.000 cm
Package 2 Weight	60.850 kg

Contractual warranty

Warranty 18 months

Sustainability

Green PremiumTM label is Schneider Electric's commitment to delivering products with best-inclass environmental performance. Green Premium promises compliance with the latest regulations, transparency on environmental impacts, as well as circular and low-CO₂ products.

Guide to assessing product sustainability is a white paper that clarifies global eco-label standards and how to interpret environmental declarations.

Learn more about Green Premium >

Guide to assess a product's sustainability >

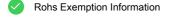




Transparency RoHS/REACh

Well-being performance









Pvc Free

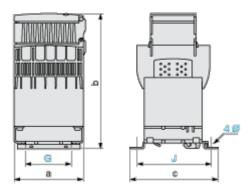
Certifications & Standards

Reach Regulation	Pro-active compliance (Product out of EU RoHS legal scope)			
Eu Rohs Directive				
China Rohs Regulation	China RoHS declaration			
Environmental Disclosure	Product Environmental Profile			
Circularity Profile	End of Life Information			
California Proposition 65	WARNING: This product can expose you to chemicals including: Lead and lead compounds, which is known to the State of California to cause cancer and birth defects or other reproductive harm. For more information go to www.P65Warnings.ca.gov			

ABL8FEQ24010

Dimensions Drawings

Dimensions



Dimensions in mm

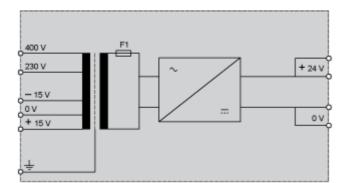
а	b	С	G	J	Ø
87	124	108	60	96	5.5

Dimensions in in

Difficiono in in.					
а	b	С	G	J	Ø
3.42	4.88	4.25	2.36	3.78	0.22

Connections and Schema

Internal Wiring Diagram




Product data sheet

ABL8FEQ24010

Performance Curves

Load Limits Curve



- (1) Nominal line supply + 10%
- (2) Nominal line supply
- (3) Nominal line supply 10%