

AC servo motor BSH, Lexium 05, 3.39N.m, 4000rpm, keyed shaft, without brake, IP50

BSH1001T12A2A

Main

Servo motor
BSH
6000 rpm
3.3 N.m for LXM32.D30M2 at 10 A, 115 V, single phase
3.39 N.m for LXM15LD28M3, 230 V, three phase
3.4 N.m for LXM05AD28F1, 110120 V, single phase
3.4 N.m for LXM05AD28M2, 200240 V, single phase
3.4 N.m for LXM05AD42M3X, 200240 V, three phase
3.4 N.m for LXM05BD28F1, 110120 V, single phase
3.4 N.m for LXM05BD28M2, 200240 V, single phase
3.4 N.m for LXM05BD42M3X, 200240 V, three phase
3.4 N.m for LXM05CD28F1, 110120 V, single phase
3.4 N.m for LXM05CD28M2, 200240 V, single phase
3.4 N.m for LXM05CD42M3X, 200240 V, three phase
2.7 N.m for LXM32.D18M2 at 6 A, 230 V, single phase
6.3 N.m for LXM32.D30M2 at 10 A, 115 V, single phase
8.5 N.m for LXM05AD28F1, 110120 V, single phase
8.5 N.m for LXM05AD28M2, 200240 V, single phase
8.5 N.m for LXM05BD28F1, 110120 V, single phase
8.5 N.m for LXM05BD28M2, 200240 V, single phase
8.5 N.m for LXM05CD28F1, 110120 V, single phase
8.5 N.m for LXM05CD28M2, 200240 V, single phase
7.5 N.m for LXM32.D18M2 at 6 A, 230 V, single phase
8.5 N.m for LXM15LD28M3, 230 V, three phase
8.5 N.m for LXM05AD42M3X, 200240 V, three phase
8.5 N.m for LXM05BD42M3X, 200240 V, three phase
8.5 N.m for LXM05CD42M3X, 200240 V, three phase
700 W for LXM32.D30M2 at 10 A, 115 V, single phase
900 W for LXM32.D18M2 at 6 A, 230 V, single phase
500 W for LXM05AD28F1, 110120 V, single phase
500 W for LXM05BD28F1, 110120 V, single phase
500 W for LXM05CD28F1, 110120 V, single phase
900 W for LXM05AD28M2, 200240 V, single phase
900 W for LXM05BD28M2, 200240 V, single phase
900 W for LXM05CD28M2, 200240 V, single phase
1150 W for LXM15LD28M3, 230 V, three phase
900 W for LXM05AD42M3X, 200240 V, three phase
900 W for LXM05BD42M3X, 200240 V, three phase
900 W for LXM05CD42M3X, 200240 V, three phase
2.75 N.m for LXM32.D30M2 at 10 A, 115 V, single phase
2.9 N.m for LXM05AD28M2, 200240 V, single phase
2.9 N.m for LXM05BD28M2, 200240 V, single phase
2.9 N.m for LXM05CD28M2, 200240 V, single phase
3.16 N.m for LXM05AD28F1, 110120 V, single phase
3.16 N.m for LXM05BD28F1, 110120 V, single phase
3.16 N.m for LXM05CD28F1, 110120 V, single phase
2.2 N.m for LXM32.D18M2 at 6 A, 230 V, single phase
2.75 N.m for LXM15LD28M3, 230 V, three phase
2.9 N.m for LXM05AD42M3X, 200240 V, three phase
2.9 N.m for LXM05BD42M3X, 200240 V, three phase
2.9 N.m for LXM05CD42M3X, 200240 V, three phase

Nominal Speed	2500 rpm for LXM32.D30M2 at 10 A, 115 V, single phase
·	3000 rpm for LXM05AD28M2, 200240 V, single phase
	3000 rpm for LXM05BD28M2, 200240 V, single phase
	3000 rpm for LXM05CD28M2, 200240 V, single phase
	3000 rpm for LXM05AD42M3X, 200240 V, three phase 3000 rpm for LXM05BD42M3X, 200240 V, three phase
	3000 rpm for LXM05CD42M3X, 200240 V, three phase
	4000 rpm for LXM32.D18M2 at 6 A, 230 V, single phase
	1500 rpm for LXM05AD28F1, 110120 V, single phase
	1500 rpm for LXM05BD28F1, 110120 V, single phase
	1500 rpm for LXM05CD28F1, 110120 V, single phase
	4000 rpm for LXM15LD28M3, 230 V, three phase
Product Compatibility	LXM05AD28F1 at 110120 V single phase
	LXM05AD28M2 at 200240 V single phase
	LXM05BD28F1 at 110120 V single phase
	LXM05BD28M2 at 200240 V single phase
	LXM05CD28F1 at 110120 V single phase
	LXM05CD28M2 at 200240 V single phase
	LXM32.D30M2 at 115 V single phase LXM32.D18M2 at 230 V single phase
	LXM05AD42M3X at 200240 V three phase
	LXM05BD42M3X at 200240 V three phase
	LXM05CD42M3X at 200240 V three phase
	LXM15LD28M3 at 230 V three phase
Shaft End	Keyed
Ip Degree Of Protection	IP50 standard
Speed Feedback Resolution	131072 points/turn x 4096 turns
Holding Brake	Without
Mounting Support	International standard flange
Electrical Connection	Rotatable right-angled connectors
0	
Complementary	
Range Compatibility	Lexium 05
	Lexium 15
	Lexium 32
Supply Voltage Max	480 V
Network Number Of Phases	Three phase
Continuous Stall Current	7.3 A
Maximum Continuous Power	1.6 W
Maximum Current Irms	18 A for LXM32.D18M2 at 230 V
	15 A for LXM32.D30M2 at 115 V
	23 A for LXM15LD28M3
	25.1 A for LXM05AD28F1
	25.1 A for LXM05AD28M2 25.1 A for LXM05AD42M3X
	25.1 A for LXM05BD28F1
	25.1 A for LXM05BD28M2
	25.1 A for LXM05BD42M3X
	25.1 A for LXM05CD28F1
	25.1 A for LXM05CD28M2 25.1 A for LXM05CD42M3X
Maximum Permanent Current	25.1 A
Switching Frequency	8 kHz
Second Shaft	Without second shaft end
Shaft Diameter	19 mm
Shaft Length	40 mm
Key Width	30 mm
-	
Feedback Type	Multiturn SinCos Hiperface

Motor Flange Size	100 mm						
Number Of Motor Stacks	1						
Torque Constant	0.45 N.m/A at 120 °C						
Back Emf Constant	29 V/krpm at 120 °C						
Number Of Motor Poles	8						
Rotor Inertia	1.4 kg.cm ²						
Stator Resistance	0.87 Ohm at 20 °C						
Stator Inductance	4 mH at 20 °C						
Stator Electrical Time Constant	4.6 ms at 20 °C						
Maximum Radial Force Fr	530 N at 5000 rpm 570 N at 4000 rpm 630 N at 3000 rpm 720 N at 2000 rpm 900 N at 1000 rpm						
Maximum Axial Force Fa	0.2 x Fr						
Type Of Cooling	Natural convection						
Length	168.5 mm						
Centring Collar Diameter	95 mm						
Centring Collar Depth	3.5 mm						
Number Of Mounting Holes	4						
Mounting Holes Diameter	9 mm						
Circle Diameter Of The Mounting Holes	115 mm						
Net Weight	4.2 kg						

Packing Units

Unit Type Of Package 1	PCE
Number Of Units In Package 1	1
Package 1 Height	15.4 cm
Package 1 Width	16.3 cm
Package 1 Length	40.7 cm
Package 1 Weight	4.3 kg

Contractual warranty

Warranty 18 months

Sustainability

Green PremiumTM label is Schneider Electric's commitment to delivering products with best-inclass environmental performance. Green Premium promises compliance with the latest regulations, transparency on environmental impacts, as well as circular and low-CO₂ products.

Guide to assessing product sustainability is a white paper that clarifies global eco-label standards and how to interpret environmental declarations.

Learn more about Green Premium >

Guide to assess a product's sustainability >





Transparency RoHS/REACh

Well-being performance



Mercury Free



Rohs Exemption Information

Yes

Certifications & Standards

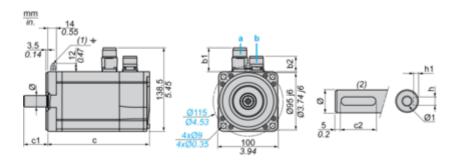
REACh Declaration
Pro-active compliance (Product out of EU RoHS legal scope)
China RoHS declaration
Product Environmental Profile
The product must be disposed on European Union markets following specific waste collection and never end up in rubbish bins
No need of specific recycling operations
WARNING: This product can expose you to chemicals including: Lead and lead compounds, which is known to the State of California to cause cancer and birth defects or other reproductive harm. For more information go to www.P65Warnings.ca.gov

BSH1001T12A2A

Dimensions Drawings

Servo Motors Dimensions

Example with Straight Connectors



- a: Power supply for servo motor brake
- **b**: Power supply for servo motor encoder
- (1) M4 screw
- (2) Shaft end, keyed slot (optional)

Dimensions in mm

Straight connectors		Rotatable angled connectors		c (without brake)	c (with brake)	c1	c2	h	h1	Ø	Ø1 for screws
b1	b2	b1	b2	braito)	Diano,						00.0110
39.5	25.5	39.5	39.5	169	200	40	30	6 N9	3.5 ^{+0.1} ₀	19 k6	M6 x 16

Dimensions in in.

		Rotatable angled connectors		c (without	c (with	c1	c2	h	h1	Ø	Ø1 for
b1	b2	b1	b2	brake)	brake)						screws
1.55	1.00	1.55	1.55	6.65	7.87	1.57	1.18	0.24 N9	0.14 ^{+0.1} 0	0.75 k6	M6 x 0.63

Product data sheet

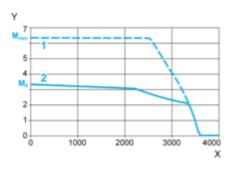
BSH1001T12A2A

Performance Curves

115 V Single-Phase Supply Voltage

Torque/Speed Curves

Servo motor with LXM32•D30M2 servo drive

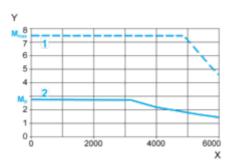


- X Speed in rpm
- Y Torque in Nm
- 1 Peak torque
- 2 Continuous torque

230 V Single-Phase Supply Voltage

Torque/Speed Curves

Servo motor with LXM32•D18M2 servo drive



- X Speed in rpm
- Y Torque in Nm
- 1 Peak torque
- 2 Continuous torque