

Circuit breaker, EasyPact MVS, 4 Poles, 2000A, 50kA, MDO, ETA6, drawout, manual

MVS20N4MW6A

Main

| Range | EasyPact |
|--------------------------------|---|
| Product Name | MVS20N |
| Device Short Name | MVS20N |
| Product Or Component Type | Circuit breaker |
| Device Application | Distribution |
| Poles Description | 4P |
| Protected Poles Description | 4P 4d |
| Neutral Position | Left |
| [In] Rated Current | 2000 A at 40 °C |
| Network Type | AC |
| [Ue] Rated Operational Voltage | 690 V AC 50/60 Hz conforming to IEC 60947-2 |
| Breaking Capacity Code | N |
| Suitability For Isolation | Yes conforming to IEC 60947-2 |
| Utilisation Category | Category B |
| Trip Unit Name | ETA6G |
| Trip Unit Technology | Electronic |
| Trip Unit Rating | 2000 A |

Complementary

| Network Frequency | 50/60 Hz |
|--|---|
| Control Type | Manually operated |
| Mounting Mode | Drawout |
| Mounting Support | Base plate Rail |
| Connection Position | Horizontal Vertical |
| Location Of Connection | Rear |
| [Ui] Rated Insulation Voltage | 1000 V AC 50/60 Hz conforming to IEC 60947-2 |
| [Uimp] Rated Impulse Withstand Voltage | 12 kV conforming to IEC 60947-2 |
| Circuit Breaker Ct Rating | 2000 A |
| Breaking Capacity | 50 kA Icu at 220440 V AC 50/60 Hz conforming to IEC 60947-2 |
| [Ics] Rated Service Breaking Capacity | 50 kA (Ics) at 220440 V AC 50/60 Hz conforming to IEC 60947-2 |

| Mechanical Durability | 20000 cycles (with maintenance) conforming to IEC 60947-2 |
|--|---|
| | 10000 cycles (without maintenance) conforming to IEC 60947-2 |
| Electrical Durability | Category B: 6000 cycles 440 V AC 50/60 Hz without maintenance conforming to IEC 60947-2 |
| | Category B: 4000 cycles 690 V AC 50/60 Hz without maintenance conforming to IEC 60947-2 |
| Connection Pitch | 115 mm without spreader |
| Contact Position Indicator | Yes |
| [Icm] Rated Short-Circuit Making Capacity | 105 kA (Icm) at 220440 V AC 50/60 Hz conforming to IEC 60947-2 |
| [Icw] Rated Short-Time Withstand Current | 50 kA (1 s) at 220440 V AC 50/60 Hz conforming to IEC 60947-2 42 kA (1 s) at 690 V AC 50/60 Hz conforming to IEC 60947-2 |
| | 25 kA (3 s) at 440/690 V AC 50/60 Hz conforming to IEC 60947-2 |
| Neutral Protection Setting | Without protection (3D) |
| | 0.5 x lr (3D + N/2) 1 x lr (4D) |
| Trip Unit Protection Functions | LSIG |
| Protection Type | Instantaneous short-circuit protection Earth fault |
| | Overload protection (long time) Short time short-circuit protection |
| Fault Indication | Overload |
| | Internal fault Short-circuit |
| | Earth fault |
| Long Time Pick-Up Adjustment Type Ir | Adjustable 9 settings |
| Long Time Pick-Up Adjustment Range | 0.41 x ln |
| Long Time Delay Adjustment Type | Adjustable 9 settings |
| [Tr] Long-Time Delay Adjustment Range | 0.524 s at 6 x lr |
| Short-Time Pick-Up Adjustment Type Isd | Adjustable 9 settings |
| [Isd] Short-Time Pick-Up Adjustment Range | 1.510 x lr |
| Short-Time Delay Adjustment Type | Adjustable 5 settings |
| [Tsd] Short-Time Delay Adjustment Range | 100400 ms |
| Instantaneous Pick-Up Adjustment Type Ii | Adjustable 9 settings |
| Instantaneous Pick-Up Adjustment Range | 215 x ln Off |
| Ground-Fault Pick-Up Adjustment Type | Adjustable 9 settings |
| Ground-Fault Time Delay Adjustment Type -Tg | Adjustable 5 settings |
| [Tg] Ground-Fault Time Delay Adjustment Range | 100400 ms |
| [lg] Ground-Fault Pick-Up Adjustment Range | 5001200 A |
| Zone Selective Interlocking Zsi | With |
| Display Type | Digital display |
| Type Of Measurement | Current |
| Current Sensor Rating Range | 400/2000 A |
| Maximum Breaking Time | 25 ms |
| Maximum Closing Response Time | 70 ms |
| Height | 439 mm |

| Width | 556 mm |
|------------|--------|
| Depth | 395 mm |
| Net Weight | 85 ka |

Environment

| Standards | IEC 60947-2 | | | | |
|---------------------------------------|---|--|--|--|--|
| Product Certifications | GOST | | | | |
| | CCS | | | | |
| | CCC | | | | |
| | IEC | | | | |
| Pollution Degree | 4 conforming to IEC 60664-1 | | | | |
| Ip Degree Of Protection | IP40 | | | | |
| Ambient Air Temperature For Operation | -570 °C | | | | |
| Ambient Air Temperature For Storage | -4085 °C without control unit -2585 °C with control unit | | | | |

Packing Units

| Unit Type Of Package 1 | PCE |
|------------------------------|---------|
| Number Of Units In Package 1 | 1 |
| Package 1 Height | 42.0 cm |
| Package 1 Width | 35.0 cm |
| Package 1 Length | 50.0 cm |
| Package 1 Weight | 38.0 kg |

Contractual warranty

Warranty 18 months

Sustainability

Green PremiumTM label is Schneider Electric's commitment to delivering products with best-inclass environmental performance. Green Premium promises compliance with the latest regulations, transparency on environmental impacts, as well as circular and low-CO₂ products.

Guide to assessing product sustainability is a white paper that clarifies global eco-label standards and how to interpret environmental declarations.

Learn more about Green Premium >

Guide to assess a product's sustainability >





Transparency RoHS/REACh

Well-being performance



Mercury Free



Rohs Exemption Information

Yes

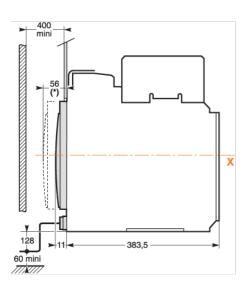
Certifications & Standards

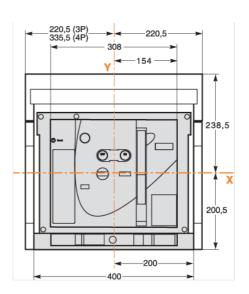
| Reach Regulation | REACh Declaration |
|--------------------------|---|
| Eu Rohs Directive | Compliant with Exemptions |
| China Rohs Regulation | China RoHS declaration Product out of China RoHS scope. Substance declaration for your information |
| Environmental Disclosure | Product Environmental Profile |
| Circularity Profile | End of Life Information |

Product data sheet

MVS20N4MW6A

Dimensions Drawings

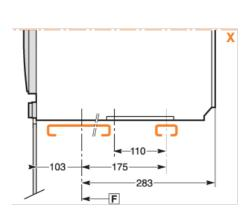


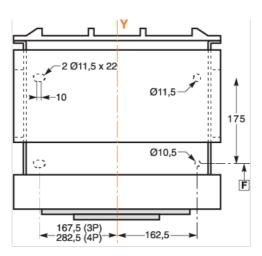


Product data sheet

MVS20N4MW6A

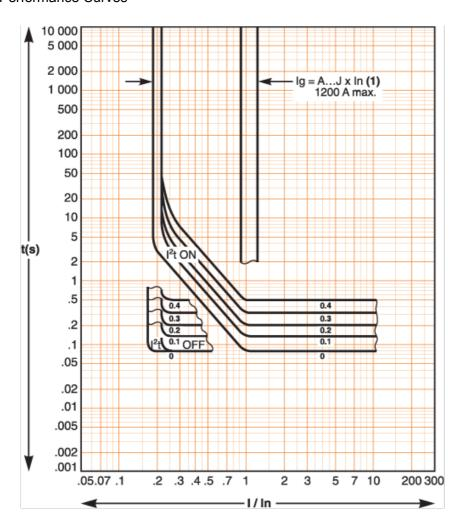
Assembly





MVS20N4MW6A

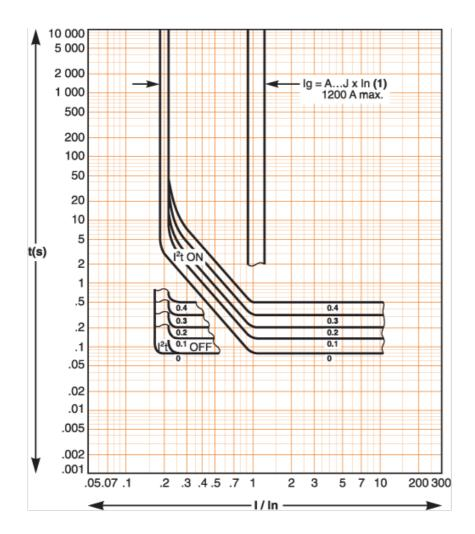
Performance Curves



(1)

| lg = ln x | Α | В | С | D | Е | F | G | Н | J |
|---------------------|-----|-----|-----|-----|-----|-----|------|------|------|
| In ≤ 400 A | 0.3 | 0.3 | 0.4 | 0.5 | 0.6 | 0.7 | 8.0 | 0.9 | 1 |
| 400 A < In ≤ 1000 A | 0.2 | 0.3 | 0.4 | 0.5 | 0.6 | 0.7 | 8.0 | 0.9 | 1 |
| In ≥ 1250A | 500 | 640 | 720 | 800 | 880 | 960 | 1040 | 1120 | 1200 |

MVS20N4MW6A



(1)

| lg = ln x | Α | В | С | D | Е | F | G | Н | J |
|---------------------|-----|-----|-----|-----|-----|-----|------|------|------|
| In ≤ 400 A | 0.3 | 0.3 | 0.4 | 0.5 | 0.6 | 0.7 | 8.0 | 0.9 | 1 |
| 400 A < In ≤ 1000 A | 0.2 | 0.3 | 0.4 | 0.5 | 0.6 | 0.7 | 0.8 | 0.9 | 1 |
| In ≥ 1250A | 500 | 640 | 720 | 800 | 880 | 960 | 1040 | 1120 | 1200 |