

Circuit breaker, EasyPact MVS, 3 Poles, 2500A, 50kA, MF, ET5, fixed, manual

MVS25N3MF5L

Main

| Range | EasyPact | | | |
|--|-------------------------------|--|--|--|
| Product Name | MVS25N | | | |
| Device Short Name | MVS25N | | | |
| Product Or Component Type | Circuit breaker | | | |
| Device Application | Distribution | | | |
| Poles Description 3P | | | | |
| Protected Poles Description 3P 3d | | | | |
| [In] Rated Current | 2500 A at 40 °C | | | |
| Network Type | AC | | | |
| [Ue] Rated Operational Voltage 690 V AC 50/60 Hz conforming to IEC 60947-2 | | | | |
| Breaking Capacity Code | N | | | |
| Suitability For Isolation | Yes conforming to IEC 60947-2 | | | |
| Utilisation Category | Category B | | | |
| Trip Unit Name | ET5S | | | |
| Trip Unit Technology | Electronic | | | |
| Trip Unit Rating | 2500 A | | | |

Complementary

| Network Frequency | 50/60 Hz |
|--|---|
| Control Type | Manually operated |
| Mounting Mode | Fixed |
| Mounting Support | Base plate Rail |
| Connection Position | Horizontal Vertical |
| Location Of Connection | Rear |
| [Ui] Rated Insulation Voltage | 1000 V AC 50/60 Hz conforming to IEC 60947-2 |
| [Uimp] Rated Impulse Withstand Voltage | 12 kV conforming to IEC 60947-2 |
| Circuit Breaker Ct Rating | 2500 A |
| Breaking Capacity | 50 kA Icu at 220440 V AC 50/60 Hz conforming to IEC 60947-2 |
| [Ics] Rated Service Breaking Capacity | 50 kA (Ics) at 220440 V AC 50/60 Hz conforming to IEC 60947-2 |

| Mechanical Durability | 20000 cycles (with maintenance) conforming to IEC 60947-2 10000 cycles (without maintenance) conforming to IEC 60947-2 | | | | | |
|--|---|--|--|--|--|--|
| Electrical Durability | Category B: 5000 cycles 440 V AC 50/60 Hz without maintenance conforming to IEC 60947-2 Category B: 2500 cycles 690 V AC 50/60 Hz without maintenance conforming to IEC 60947-2 | | | | | |
| Connection Pitch | 115 mm without spreader | | | | | |
| Contact Position Indicator | Yes | | | | | |
| [Icm] Rated Short-Circuit Making Capacity | 105 kA (Icm) at 220440 V AC 50/60 Hz conforming to IEC 60947-2 | | | | | |
| [lcw] Rated Short-Time Withstand Current | 50 kA (1 s) at 220440 V AC 50/60 Hz conforming to IEC 60947-2 42 kA (1 s) at 690 V AC 50/60 Hz conforming to IEC 60947-2 25 kA (3 s) at 440/690 V AC 50/60 Hz conforming to IEC 60947-2 | | | | | |
| Trip Unit Protection Functions | LSI | | | | | |
| Protection Type | Short time short-circuit protection Overload protection (long time) Instantaneous short-circuit protection | | | | | |
| Fault Indication | Short-circuit Internal fault Overload | | | | | |
| Long Time Pick-Up Adjustment Type Ir | Adjustable 9 settings | | | | | |
| Long Time Pick-Up Adjustment Range | 0.41 x ln | | | | | |
| Long Time Delay Adjustment Type | Adjustable 9 settings | | | | | |
| [Tr] Long-Time Delay Adjustment Range | 0.524 s at 6 x lr | | | | | |
| Short-Time Pick-Up Adjustment Type Isd | Adjustable 9 settings | | | | | |
| [Isd] Short-Time Pick-Up Adjustment Range | 1.510 x lr | | | | | |
| Short-Time Delay Adjustment Type | Adjustable 5 settings | | | | | |
| [Tsd] Short-Time Delay Adjustment Range | 100400 ms | | | | | |
| Instantaneous Pick-Up Adjustment Type Ii | Adjustable 9 settings | | | | | |
| Instantaneous Pick-Up Adjustment Range | Off 215 x ln | | | | | |
| Zone Selective Interlocking Zsi | With | | | | | |
| Current Sensor Rating Range | 1000/4000 A | | | | | |
| Maximum Breaking Time | 25 ms | | | | | |
| Maximum Closing Response Time | 70 ms | | | | | |
| Height | 352 mm | | | | | |
| Width | 422 mm | | | | | |
| Depth | 297 mm | | | | | |
| Net Weight | 60 kg | | | | | |
| Environment | | | | | | |
| Standards | IEC 60947-2 | | | | | |
| Product Certifications | CCC | | | | | |

| Standards | IEC 60947-2 |
|------------------------|-----------------------------|
| Product Certifications | CCC CCS GOST IEC |
| Pollution Degree | 4 conforming to IEC 60664-1 |

| Ip Degree Of Protection | IP40 | | |
|---------------------------------------|-------------------------------|--|--|
| Ambient Air Temperature For Operation | -570 °C | | |
| Ambient Air Temperature For Storage | -4085 °C without control unit | | |

Packing Units

| Unit Type Of Package 1 | PCE |
|------------------------------|---------|
| Number Of Units In Package 1 | 1 |
| Package 1 Height | 42.0 cm |
| Package 1 Width | 35.0 cm |
| Package 1 Length | 50.0 cm |
| Package 1 Weight | 38.0 kg |

Contractual warranty

Warranty 18 months

Sustainability

Green PremiumTM label is Schneider Electric's commitment to delivering products with best-inclass environmental performance. Green Premium promises compliance with the latest regulations, transparency on environmental impacts, as well as circular and low-CO₂ products.

Guide to assessing product sustainability is a white paper that clarifies global eco-label standards and how to interpret environmental declarations.

Learn more about Green Premium >

Guide to assess a product's sustainability >





Transparency RoHS/REACh

Well-being performance

| \bigcirc | Mercury Free | |
|------------|----------------------------|-----|
| ⊘ | Rohs Exemption Information | Yes |
| ⊘ | Pvc Free | |

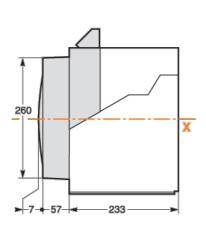
Certifications & Standards

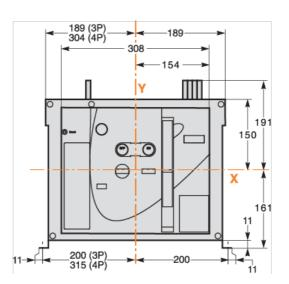
| Reach Regulation | REACh Declaration | | | | |
|--------------------------|---|--|--|--|--|
| Eu Rohs Directive | Compliant with Exemptions | | | | |
| China Rohs Regulation | China RoHS declaration Product out of China RoHS scope. Substance declaration for your information | | | | |
| Environmental Disclosure | Product Environmental Profile | | | | |
| Circularity Profile | End of Life Information | | | | |

Product data sheet

MVS25N3MF5L

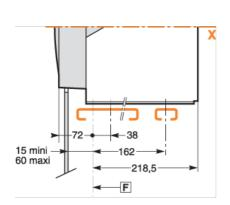
Dimensions Drawings

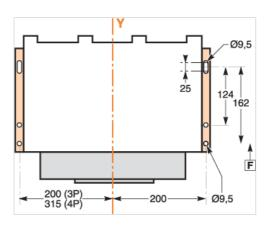


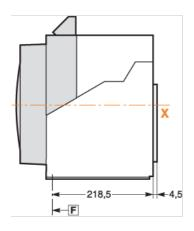


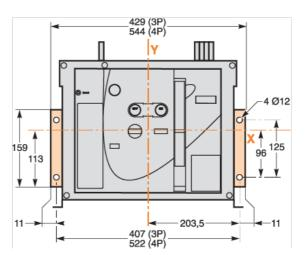
MVS25N3MF5L

Assembly

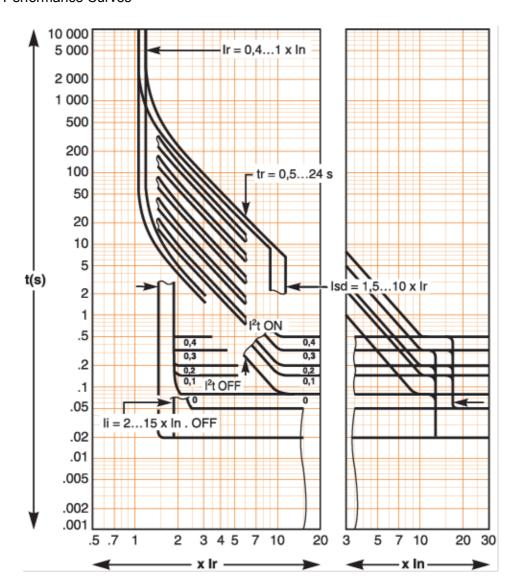




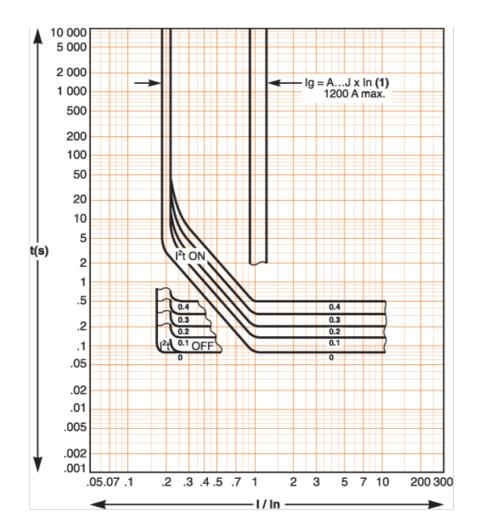




Performance Curves



MVS25N3MF5L



(1)

| lg = ln x | Α | В | С | D | Е | F | G | Н | J |
|---------------------|-----|-----|-----|-----|-----|-----|------|------|------|
| In ≤ 400 A | 0.3 | 0.3 | 0.4 | 0.5 | 0.6 | 0.7 | 0.8 | 0.9 | 1 |
| 400 A < In ≤ 1000 A | 0.2 | 0.3 | 0.4 | 0.5 | 0.6 | 0.7 | 0.8 | 0.9 | 1 |
| In ≥ 1250A | 500 | 640 | 720 | 800 | 880 | 960 | 1040 | 1120 | 1200 |