

blue light block with body/fixing collar with integral LED 110...120V 2NO

ZB5AW0G634

! Discontinued on: Jan 29, 2021

(!) Discontinued

Main

Range Of Product	Harmony XB5				
Product Or Component Type	Complete body/contact assembly and light block				
Device Short Name	ZB5				
Fixing Collar Material	Plastic				
Sale Per Indivisible Quantity	1				
Contacts Type And Composition	2 NO				
Contact Operation	Slow-break				
Connections - Terminals	Plug-in connector				
Light Source	Protected LED				
Bulb Base	Integral LED				
Light Block Supply	Direct				
Light Source Colour	Blue				

Complementary

Cad Overall Width	30 mm		
Cad Overall Height	42 mm		
Cad Overall Depth	32 mm		
Terminals Description Iso N°1	(13-14)NO		
Net Weight	0.042 kg		
Contacts Usage	Standard		
Positive Opening	Without		
Operating Travel	2.6 mm (NO changing electrical state) 4.3 mm (total travel)		
Operating Force	2.3 N NO changing electrical state		
Operating Torque	0.05 N.m NO changing electrical state		
Mechanical Durability	5000000 cycles		
Contacts Material	Silver alloy (Ag/Ni)		
Short-Circuit Protection	4 A cartridge fuse type gG conforming to EN/IEC 60947-5-1		
[Ith] Conventional Free Air Thermal Current	10 A conforming to EN/IEC 60947-5-1		
[Ui] Rated Insulation Voltage	250 V (pollution degree 3) conforming to EN/IEC 60947-1		

[Uimp] Rated Impulse Withstand Voltage	4 kV conforming to EN 60947-1
[le] Rated Operational Current	3 A at 240 V, AC-15, A300 conforming to EN/IEC 60947-5-1 6 A at 120 V, AC-15, A300 conforming to EN/IEC 60947-5-1 0.1 A at 250 V, DC-13, R300 conforming to EN/IEC 60947-5-1
	0.22 A at 125 V, DC-13, R300 conforming to EN/IEC 60947-5-1
Electrical Durability	1000000 cycles, AC-15, 1 A at 230 V, operating rate <3600 cyc/h, load factor: 0.5
	conforming to EN/IEC 60947-5-1 appendix C 1000000 cycles, AC-15, 1.5 A at 120 V, operating rate <3600 cyc/h, load factor: 0.5
	conforming to EN/IEC 60947-5-1 appendix C
	1000000 cycles, AC-15, 3 A at 24 V, operating rate <3600 cyc/h, load factor: 0.5
	conforming to EN/IEC 60947-5-1 appendix C
	1000000 cycles, DC-13, 0.15 A at 110 V, operating rate <3600 cyc/h, load factor: 0.5 conforming to EN/IEC 60947-5-1 appendix C
	1000000 cycles, DC-13, 0.4 A at 24 V, operating rate <3600 cyc/h, load factor: 0.5
	conforming to EN/IEC 60947-5-1 appendix C
Electrical Reliability	∧ < 10exp(-6) at 5 V and 1 mA in clean environment conforming to EN/IEC
	60947-5-4 Λ < 10exp(-8) at 17 V and 5 mA in clean environment conforming to EN/IEC
	60947-5-4
Signalling Type	Steady
[Us] Rated Supply Voltage	110120 V AC at 50/60 Hz
Current Consumption	14 mA
Service Life	100000 h at rated voltage and 25 °C
Surge Withstand	1 kV conforming to IEC 61000-4-5
Environment	
Protective Treatment	TH
Ambient Air Temperature For Storage	-4070 °C
Ambient Air Temperature For Operation	-4070 °C
Electrical Shock Protection Class	Class II conforming to IEC 60536
Standards	UL 508
	EN/IEC 60947-5-4
	CSA C22.2 No 14
	JIS C8201-5-1 EN/IEC 60947-1
	EN/IEC 60947-5-1
	JIS C8201-1
Product Certifications	GL
	UL listed
	CSA
	DNV
	LROS (Lloyds register of shipping) BV
Vibration Resistance	5 gn (f= 2500 Hz) conforming to IEC 60068-2-6
Shock Resistance	30 gn (duration = 18 ms) for half sine wave acceleration conforming to IEC
	60068-2-27
	50 gn (duration = 11 ms) for half sine wave acceleration conforming to IEC 60068-2-27
Resistance To Fast Transients	2 kV conforming to IEC 61000-4-4
Resistance To Electromagnetic Fields	10 V/m conforming to IEC 61000-4-3
Resistance To Electrostatic	6 kV on contact (on metal parts) conforming to IEC 61000-2-6
Discharge	8 kV in free air (in insulating parts) conforming to IEC 61000-2-6
Electromagnetic Emission	Class B conforming to IEC 55011

Packing Units

Unit Type Of Package 1	PCE
Number Of Units In Package 1	1
Package 1 Height	5.6 cm
Package 1 Width	3.4 cm
Package 1 Length	5.4 cm
Package 1 Weight	0.035 kg

Contractual warranty

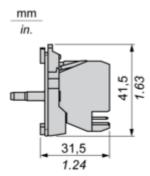
Warranty 18 months

Product data sheet

ZB5AW0G634

Dimensions Drawings

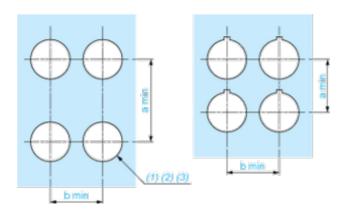
Dimensions



Mounting and Clearance

Panel Cut-out for Pushbuttons, Switches and Pilot Lights (Finished Holes, Ready for Installation)

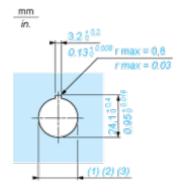
Connection by Screw Clamp Terminals or Plug-in Connectors or on Printed Circuit Board



- (1) Diameter on finished panel or support
- (2) For selector switches and Emergency stop buttons, use of an anti-rotation plate type ZB5AZ902 is recommended.
- (3) Ø22.5 mm recommended (Ø22.3 $_0^{+0.4}$) / Ø0.89 in. recommended (Ø0.88 in. $_0^{+0.016}$)

v				
Connections	a in mm	a in in.	b in mm	b in in.
By screw clamp terminals or plug-in connector	40	1.57	30	1.18
By Faston connectors	45	1.77	32	1.26
On printed circuit board	30	1.18	30	1.18

Detail of Lug Recess



- (1) Diameter on finished panel or support
- (2) For selector switches and Emergency stop buttons, use of an anti-rotation plate type ZB5AZ902 is recommended.
- (3) Ø22.5 mm recommended (Ø22.3 $_0^{+0.4}$) / Ø0.89 in. recommended (Ø0.88 in. $_0^{+0.016}$)